1

## Date: 6/27/2024 Time: 4:00:12 PM MDT

Page 1/1

## Registered Voters 2,682 - Total Ballots 1,493 : 55.67%

9 of 9 Precincts Reporting 100.00%

Party Distribution			ATTORNEY GENERAL (REPUBLICAN PARTY)		
Number of Precincts	9		Number of Precincts	9	
Precincts Reporting	9	100.00%	Precincts Reporting Vote For 1	9	100.00%
Total Ballots	1,493		Total Votes	1,370	
REPUBLICAN PARTY	1,493	100.00%	DEREK BROWN	660	48.18%
			FRANK DEMCY MYLAR	288	21.02%
UNITED STATES SENATOR (REPUBLICAN PARTY)				422	
Number of Precincts	9		STATE AUDITOR		
Precincts Reporting	9	100.00%	(REPUBLICAN PARTY)		
Vote For 1			Number of Precincts	9	
Total Votes	1,426		Precincts Reporting	9	100.00%
JOHN CURTIS	704	49.37%	Vote For 1		
JASON J. WALTON	90	6.31%	Total Votes	1,333	
BRAD WILSON	205	14.38%	TINA CANNON	583	43.74%
TRENT STAGGS	427	29.94%	RICKY HATCH	750	56.26%
US HOUSE OF REP DISTRICT 2 (REPUBLICAN PARTY)			COUNTY COMMISSIONER (REPUBLICAN PARTY)		
Number of Precincts	9		Number of Precincts	9	
Precincts Reporting	9	100.00%	Precincts Reporting	9	100.00%
Vote For 1			Vote For 1		
Total Votes	1,477		Total Votes	1,474	
COLBY C. JENKINS	412	27.89%	WADE HOLLINGSHEAD	901	61.13%
CELESTE MALOY	1,065	72.11%	TRACY DAVIS	573	38.87%
GOVERNOR (REPUBLICAN PARTY)					
	~				
Number of Precincts Precincts Reporting	9 9	100.00%			
Vote For 1	3	100.00%			
Total Votes	1,470				
SPENCER J. COX/DEIDRE M. HENDERSON	656	44.63%			
PHIL LYMAN/NATALIE CLAWSON	814	55.37%			

# BEONER COUNTY Est 1950

# **BEAVER COUNTY COMMISSION**

105 East Center P.O. Box 789 Beaver, UT 84713 P: (435)438-6490 Wade Hollingshead *Chairman* Brandon Yardley *Commissioner*  Tammy Pearson Commissioner

We, the Beaver County Board of Canvassers, do hereby certify that the results contained on the Election Summary Report, Beaver County, Utah, June 25, 2024, PRIMARY ELECTION, dated June 27, 2024 4:00 PM are true and accurate for Beaver County, Utah.


Wade Hollingshead, Chairman

Tammy Pearson, Commissioner


Brandon Yardley, Commissioner

Brandon Yardley, Commissioner

The Beaver County Clerk/Auditor; Ginger McMullin, maintains the voter registration database in accordance with federal and state laws and rules, and certifies that the equipment used in this elections has been maintained in accordance with 20A-5-902(2).




		Beaver County Canvass Statistics									
		24-Jun-24									
		Section 1 - Ballot Statistics									
1A	56%	Voter Turnout									
1B		Active voters (as of the voter registration deadline)									
1C		Number of counted ballots (Mail or Drop Box)									
1D		Number of counted ballots (In-person)									
1E		Number of ballots that were returned electronically (UOCAVA/disability)									
1F 1G		Number of counted ballots (Provisional) Total number of ballots counted									
10 1H	yes	Does total ballots counted match the number of voters given vote history in VISTA									
11	ycs	If no, what is the difference									
1L	Explain:										
		15									
24	12	Number of envelopes with a signature that does not match the voter's signature									
2A 2B		Number of unsigned envelopes									
2C	Number of unsigned envelopes     Number of challenged ballots for other curable reasons										
2D		Total number of ballots that were challenged (cured and not cured combined)									
2E		Total number of curable that were not cured									
2F	0%	Percentage of curable ballots that were not cured									
2G	0	Total number of ballots where the voter submitted a disability affidavit*									
		Section 3: Rejected ballot statistics (ballots that cannot be cured)									
24											
3A		Number of ballots that were returned after the postmark deadline									
3B		Number of ballots rejected for other non-curable reasons									
3C 3D		Total number of rejected that were not curable Percentage of ballots that were returned as undeliverable									
30	0.370										
		Section 4: Provisional ballot statistics									
4A		Number of provisional ballots issued									
4B		Number of provisional ballots counted									
4C		Total Number of provisional ballots not counted									
4D	0	Already Voted									
4E	0	Insufficient ID									
4F	0	Unsigned									
4G	0	Incomplete Form Other									
4H 4I	100% Percentage of provisionals that were counted										
41 4J	1 Number of provisional ballots that are same-day registration										
	1										
		Section 5: County Clerk Certification									
Ginger	McMullin	I certify that the information contained in this report is true and accurate.									
Giliger	Beaver Co.	r certiny that the information contained in this report is true and accurate.									
	Seaver co.	This report must be sent to elections@utah.gov upon completion of the canvass									



# Paper Ballot Audit Summary

- 1. Number of paper ballots processed: 1493
- 2. Number of ballots audited: <u>50</u>
- 3. List the contests on the ballot that were audited:

51



Were there any differences between the tabulation software and the votes marked on the paper ballots?

Yes \_\_\_\_\_No (\*If YES, please attach an explanation of any inconsistencies)

DRE	Machine Audit Summary (complete only if applicable)
1. 2.	Number of voting machines used in the election: Number of polling places used for the election:
3.	Number of voting machines audited:
4.	Were tamper-evident seals affixed to all journal tape canisters?YesNo (*If no, please attach copies of the journal tape logs for the applicable canisters)
5.	Did all machine serial numbers match when the canisters were installed and removed?YesNo
	(*If no, please attach copies of the journal tape logs for the applicable canisters)
6.	Did any tape seals on the journal tape canisters show evidence of tampering?YesNo
	(*If yes, please attach copies of the logs for the applicable canisters)
7. mac	Were there any differences between the machine results and hand-counted results for any audited hine?YesNo *If yes, please attach copies of the hand count logs for the applicable canisters)
Sign	ature Affidavit Audit Summary Total number of signature affidavits audited: <u>34</u>
(	Did the signature audit reveal any inconsistencies between a signature's initial verification and the audit? X YesNO ("IF YES, please attach an explanation of any inconsistencies) A SIENTIME AND HAS NOT AGREED UPON BETWEEN INTHAL VERIFICATION AND AND AND TOR AND THE AND THE AND CHEED BEFORE HELTION DAY. AND ITOR REVIEWED ENTIRE BATCH AND HAD NO OTHER DISCRETANCIES.

## Clerk Certification - to be completed before the canvass

			I certify that I have reviewed the number of vote histories recorded in VISTA and they
close	ely match th	ne nur	nber of ballots cast in my county during this election.

Number of ballots counted:	1493
Number of vote histories:	1493
Difference: 0	

Explain any differences:

<u>Yes</u> No I certify that I have properly maintained chain of custody controls as outlined in 20A-3a-401.1 and Rule 623-8.

Yes \_\_\_\_\_No I certify that I have properly maintained the voter list in accordance with state and federal laws (20A-3a-404(2)).

 $V_Y$ es \_\_\_\_\_ No I complied with the requirements of the software validation rule R623-7: "before using any voting equipment, and before each election, the election officer shall verify that the firmware version on any voting equipment matches the firmware version that is certified by the EAC."

<u>20</u>24 **County Clerk Signa** \_ Date:

Date: 6/27/2024 Time: 4:00:02 PM MDT Page 1/4

				UNITED STATES SENATOR   (REPUBLICAN PARTY)											
		Ballots Cast	% Turnout	Reg. Voters	Total Votes	JOHN C	URTIS	JASON J. WALTON		BRAD WILSON		TRENT STAGGS			
Jurisdiction Wide															
BEAVER 1															
Normal	604	378	62.58%	604	349	182	52.15%	o 16	4.58%	60	17.19%	91	26.07%		
BEAVER 2															
Normal	540	284	52.59%	540	275	131	47.64%	28	10.18%	46	16.73%	70	25.45%		
BEAVER 3															
Normal	158	93	58.86%	158	85	37	43.53%	6	7.06%	8	9.41%	34	40.00%		
BEAVER 4	1														
Normal	399	230	57.64%	399	224	100	44.64%	o 13	5.80%	25	11.16%	86	38.39%		
GREENVILLE 1															
Normal	91	51	56.04%	91	47	22	46.81%	6	12.77%	4	8.51%	15	31.91%		
MILFORD 1															
Normal	56	24	42.86%	56	24	12	50.00%	2	8.33%	2	8.33%	8	33.33%		
MILFORD 2															
Normal	325	i 144	44.31%	325	144	65	45.14%	<b>b</b> 8	5.56%	18	12.50%	53	36.81%		
MILFORD 3															
Normal	93	56	60.22%	93	52	30	57.69%	• 1	1.92%	8	15.38%	13	25.00%		
MINERSVILLE 1															
Normal	416	233	56.01%	416	226	125	55.31%	o 10	4.42%	34	15.04%	57	25.22%		
Total															
Normal	2682						49.37%		6.31%		14.38%		29.94%		
Total	2682	1493	55.67%	2682	1426	704	49.37%	90	6.31%	205	14.38%	427	29.94%		

Date: 6/27/2024 Time: 3:09:02 PM EDT Page 2/4

			REP DIS PARTY)	TRICT	2	GOVERNOR (REPUBLICAN PARTY)						
	Reg. Voters	Total Votes	COLBY C		CELEST	E	Reg. Voters	Total	SPENCE COX/DE M.	IDRE	PHIL LYMAN/I LIE CLAV	
Jurisdiction Wide												
BEAVER 1												
Normal	604	371	84	22.64%	287	77.36%	604	368	183	49.73%	185	50.27%
BEAVER 2												
Normal	540	280	80	28.57%	200	71.43%	540	282	115	40.78%	167	59.22%
BEAVER 3												
Normal	158	91	21	23.08%	70	76.92%	158	91	34	37.36%	57	62.64%
BEAVER 4												
Normal	399	228	79	34.65%	149	65.35%	399	227	84	37.00%	143	63.00%
GREENVILLE 1												
Normal	91	51	20	39.22%	31	60.78%	91	49	22	44.90%	27	55.10%
MILFORD 1												
Normal	56	i 24	10	41.67%	14	58.33%	56	23	7	30.43%	16	69.57%
MILFORD 2												
Normal	325	i 144	51	35.42%	93	64.58%	325	i 144	61	42.36%	83	57.64%
MILFORD 3												
Normal	93	56	i 14	25.00%	42	75.00%	93	55	30	54.55%	25	45.45%
MINERSVILLE 1												
Normal	416	232	: 53	22.84%	179	77.16%	416	231	120	51.95%	111	48.05%
Total												
Normal	2682	1477	412	27.89%	1065	72.11%	2682	1470	656	44.63%	814	55.37%
Totai	2682	! 1477	412	27.89%	1065	72.11%	2682	1470	656	44.63%	814	55.37%

Date: 6/27/2024 Time: 3:09:02 PM EDT Page 3/4

	ATTORNEY GENERAL (REPUBLICAN PARTY)					STATE AUDITOR (REPUBLICAN PARTY)								
	Reg. Voters	Total Votes	DEREK BROWN		FRANK DEMCY MYLAR		RACHEL TERRY		Reg. Voters	Total Votes	TINA CA	NNON	RICKY H	АТСН
Jurisdiction Wide														
BEAVER 1														
Normal	604	33	4 178	53.29%	54	16.17%	102	30.54%	604	324	136	41.98%	188	58.02%
BEAVER 2														
Normal	540	) 26	4 137	51.89%	61	23.11%	66	25.00%	540	258	105	40.70%	153	59.30%
BEAVER 3														
Normal	158	38	2 40	48.78%	17	20.73%	25	30.49%	158	82	31	37.80%	51	62.20%
BEAVER 4														
Normal	399	9 21	7 94	43.32%	70	32.26%	53	24.42%	399	209	94	44.98%	115	55.02%
GREENVILLE 1														
Normal	9.	1 4	8 18	37.50%	14	29.17%	16	33.33%	91	47	19	40.43%	28	59.57%
MILFORD 1														
Normal	56	52	29	40.91%	3	13.64%	10	45.45%	56	20	7	35.00%	13	65.00%
MILFORD 2														
Normal	32	513	9 62	44.60%	29	20.86%	48	34.53%	325	138	76	55.07%	62	44.93%
MILFORD 3														
Normal	93	34	8 15	31.25%	7	14.58%	26	54.17%	93	50	17	34.00%	33	66.00%
MINERSVILLE 1														
Normal	416	6 21	6 107	49.54%	33	15.28%	76	35.19%	416	205	98	47.80%	107	52.20%
Tota!														
Normal	2682			48.18%	288	21.02%		30.80%				43.74%		56.26%
Total	2682	2 137	0 660	48.18%	288	21.02%	422	30.80%	2682	1333	583	43.74%	750	56.26%



Date: 6/27/2024 Time: 3:09:02 PM EDT Page 4/4

		COUNTY COMMISSIONER (REPUBLICAN PARTY)								
	Reg. Voters	Total Votes	WADE HOLLIN AD	GSHE	TRACY	DAVIS				
Jurisdiction Wide										
BEAVER 1										
Normal	604	375	220	58.67%	155	41.33%				
BEAVER 2										
Normal	540	278	157	56.47%	121	43.53%				
BEAVER 3	450									
Normal	158	93	52	55.91%	41	44.09%				
BEAVER 4										
Normal	399	227	155	68.28%	72	31.72%				
GREENVILLE 1										
Normal	91	47	37	78.72%	10	21.28%				
MILFORD 1										
Normal	56	24	12	50.00%	12	50.00%				
MILFORD 2										
Normal	325	144	86	59.72%	58	40.28%				
MILFORD 3										
Normal	93	55	40	72.73%	15	27.27%				
MINERSVILLE 1										
Normal	416	231	142	61.47%	89	38.53%				
Total										
Normal	2682			61.13%		38.87%				
Total	2682	1474	901	61.13%	573	38.87%				